

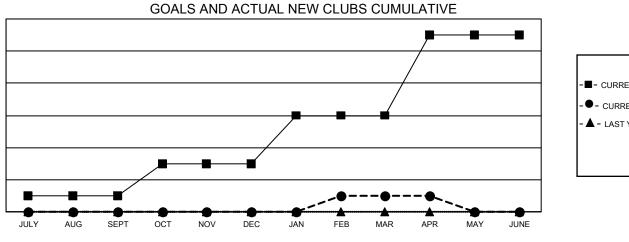
## GAT MONTHLY MEMBERSHIP PROGRESS REPORT

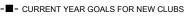
Multiple District 110

LOCATION: NETHERLANDS

Results as of: 4/30/2023

Clubs				Members			
	RESULTS FOR	R 2022-2023		RESULTS FOR 2022-2023			
QUARTER	NEW CLUB GOAL	NEW CLUBS	DROPPED CLUBS	QUARTER	MEMBER GROWTH NET GOAL	MEMBER GROWTH ACTUAL	DROPPED MEMBERS ACTUAL (including transfers)
JULY/AUG/SEP	т 1	0	3	JULY/AUG/SE	PT 20	95	100
OCT/NOV/DEC	2	0	1	OCT/NOV/DEC	c 40	162	113
JAN/FEB/MAR	3	1	0	JAN/FEB/MAR	35	177	140
APR/MAY/JUNE	5	0	0	APR/MAY/JUN	IE 70	70	65

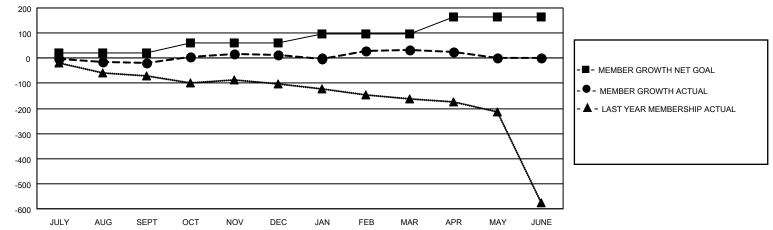




CURRENT YEAR ACTUAL NEW CLUBS

▲ - LAST YEAR ACTUAL NEW CLUBS

GOALS AND ACTUAL MEMBERS CUMULATIVE



DROPPED CLUBS: 4		204 CLUBS OF 435 ADDED 1 OR	GENDER DISTRIBUTION		
		MORE NEW MEMBERS	MALE	8,547 (84.32%)	
			FEMALE	1,588 (15.67%)	
DROPPED MEMBERS			NON BINARY	0 (0.00%)	
DECEASED	63		PREFER NOT TO ANSWER	1 (0.01%)	
CLUB CANCELLED	9		TOTAL FAMILY UNIT MEMBERS	10	
OTHER	346	CLICK HERE FOR CUMULATIVE	TOTAL FAMILY UNIT MEMBERS	10	
TOTAL	418	MEMBERSHIP DATA	FAMILY MEMBERS PAYING HAL	F 5	
			DUES		